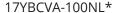
17YBCVA, 17YBCVB, 17YBCVC SERIES - BRASS CONTROL CENTRE CHECK VALVES

Control Centre Check Valves have tappings for accessories such as gauges, switches and snifter

valves. Accessories shown in this document are not included.







17YBCVB-100NL*



17YBCVC-100NL*

Alloy Composition C46400

No Lead Brass

Percentage

APPLICATIONS:

- Check Valves are mainly used in potable water applications and irrigation.
- Suitable for compressed air applications based on WOG (water, oil, gas) Air falls under the 'gas' terminology.
- WARNING: Not suitable for use with natural gas or liquid propane. WOG rating does not include combustible gases.
- 17YBCVA Series is commonly used to install a soft core snifter valve required in the installation of bleeder systems to charge hydropneumatic (air over water) pressure tanks.

FEATURES:

- Standard Valve Body
- Cast Brass Poppet
- Nitrile Rubber (NBR) Seal
- FPT Connection

SPECIFICATIONS:

- Made from C46400 No Lead Cast Brass
- Threads conform to ANSI/ASME B1.20.1

		Min %	Max %
	Cu ⁽¹⁾	59.0	62.0
ic	Pb	0	0.20
	Sn	0.50	1.0
	Zn	Re	em
	Fe	0	0.10

Element

CERTIFICATIONS:

- NSF/ANSI/CAN Standard 61 Certified (Drinking Water System Components Health Effects)
- NSF/ANSI/CAN Standard 372 Certified (Drinking Water System Components - Lead Content - NL test criteria <0.25% Pb by weighted average)

RATINGS:

■ Max Temperature Range: 180°F (82°C)

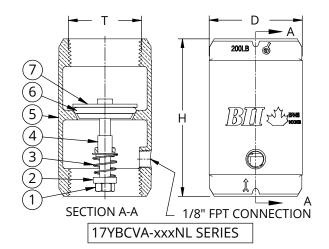
■ Max Pressure: 200 PSI ■ Cracking Pressure: 0.5 PSI

MATERIAL LIST							
No.	Part Name	Material					
1	Nut	304 Stainless Steel					
2	Spring Holder	304 Stainless Steel					
3	Spring	304 Stainless Steel					
4	Stem House	POM M90 Formocon FM090 CF500P					
5	Body	C46400 Cast Brass					
6	O-Ring	Nitrile Rubber (NBR)					
7	Stem	C46400 Cast Brass					
8 (17YBCVC series only)	Plug	C46400 Brass Rod					



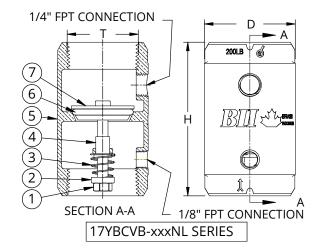
25 Whaley Avenue, PO Box 310, Milverton, ON CANADA NOK 1M0 Tel: 800-561-3164

boshart.com ♦ blog.boshart.com





(DIMENSIONS)									
	Nominal	D		Н					
Part No.	Size (FPT) (T)	in	mm	in	mm	Tapping Inlet Side (FPT)	Tapping Outlet Side		
17YBCVA-100NL	1"	1.75	44.5	3.22	82	(1) 1 /0" 27	None		
17YBCVA-125NL	1-1/4"	2.12	54	3.62	92	(1) 1/8"-27			



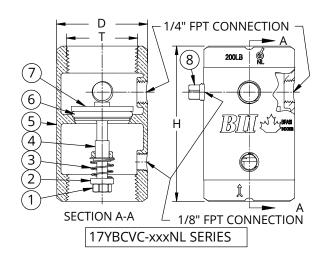


(DIMENSIONS)									
5	Nominal	D		Н		Tanning Inlet	Tanning Outlet		
Part No.	Size (FPT)	in	mm	in	mm	Tapping Inlet Side (FPT)	Tapping Outlet Side (FPT)		
17YBCVB-100NL	1"	1.75	44.5	3.22	82				
17YBCVB-125NL	1-1/4"	2.12	54	3.62	92	(1) 1 (0) 27	(1) 1/4"-18		
17YBCVB-150NL	1-1/2"	2.28	58	4.04	102.5	(1) 1/8"-27			
17YBCVB-200NL	2"	2.97	75.5	5.04	128				



25 Whaley Avenue, PO Box 310, Milverton, ON CANADA NOK 1M0 Tel: 800-561-3164

boshart.com ♦ blog.boshart.com





second 1/4" FPT connection not seen in image

(DIMENSIONS)									
	Nominal	D		Н		Tapping Inlet Side	Tanning Outlet		
Part No.	Size (FPT)	in	mm	in	mm	Inlet Side (FPT)	Tapping Outlet Side (3) (FPT)		
17YBCVC-100NL	1"	1.75	45.5	3.22	82	(1) 1/8"-27	(2) 1/4"-18		
17YBCVC-125NL	1-1/4"	2.12	54	3.62	92		(1) 1/8"-27 c/w plug		

For more information on installation, adjustment, repair & operation, visit Boshart Knowledge Base at

SUPPORT.BOSHART.COM





25 Whaley Avenue, PO Box 310, Milverton, ON CANADA NOK 1M0 Tel: 800-561-3164

boshart.com ♦ blog.boshart.com