ZINC PLATED STEEL INSERT FITTINGS

SPECIFICATIONS:

- Made from no lead, zinc plated steel. Material conforms to ASTM A53.
- Threads conform to ANSI/ASME B1.20.1
- For use with ASTM D2239 polyethylene (PE) plastic pipe (Standard Specification for Polyethylene (PE) Pipe (SIDR-PR) Based on Controlled Inside Diameter)
- System operating pressures and temperatures are limited by the maximum operating pressures and temperatures of the ASTM D2239 PE plastic pipe. Always refer to the PE pipe manufacturer's pressure and temperature ratings.
- Insert fittings are intended for cold water applications including irrigation, well service, and potable water applications. These products are not to be used with compressed gases.
- Fittings must be protected from freezing temperatures where fluid expansion due to freezing could occur.

CERTIFICATION:

■ NSF/ANSI Standard 372 Certified (Drinking Water System Components - Lead Content)





PRESSURE & TEMPERATURE RATINGS FOR ZINC PLATED STEEL INSERT FITTINGS						
Temperature		Pressure				
°F	°C	PSI	bar			
73.4	23	400	27.6			
150	65.5	300	20.7			
200	93.3	265	18.3			
250	121.1	225	15.5			
300	148.8	165	11.4			
350	176.6	150	10.3			
400	204.4	125	8.6			

Pressure rating charts should be used as a guide only. For pressures over the stated maximum or temperatures over 73.4 °F (23 °C), independent testing by the end user is recommended. It is solely the user's responsibility to determine the suitability of the fitting for the intended service.




25 Whaley Avenue, PO Box 310, Milverton, ON CANADA NOK 1M0 Tel: 800-561-3164

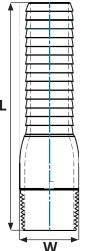
boshart.com ♦ blog.boshart.com

MAS-NL SERIES - ZINC PLATED STEEL ADAPTER


■ MPT x Poly Insert Barb

DIMENSIONS							
Part No.	Size (MPTxPoly)	No. of Barbs	W		L		Weight
			in	mm	in	mm	grams
MAS-050NL	1/2"x1/2"	6	0.87	22.1	3.09	78.5	68.5
MAS-075NL	3/4"x3/4"	6	1.08	27.4	3.15	80.0	105.2
MAS-100-125NL	1"x1-1/4"	7	1.41	35.8	3.75	95.3	220.0
MAS-100NL	1"x1"	7	1.35	34.3	3.50	88.9	167.4
MAS-125-100NL	1-1/4"x1"	7	1.69	40.9	3.75	95.3	223.6
MAS-125NL	1-1/4"x1-1/4"	7	1.69	40.9	3.75	95.3	266.7
MAS-150NL	1-1/2"x1-1/2"	9	1.93	49.0	4.25	108.0	355.6
MAS-200NL	2"x2"	9	2.41	61.2	4.40	111.8	497.1
MAS-250NL	2-1/2"x2-1/2"	11	2.83	71.9	6.02	152.9	922.6
MAS-300NL	3"x3"	11	3.44	87.4	6.00	152.4	1140.8
MAS-400NL	4"x4"	15	4.46	113.3	7.50	190.5	2195.4









MASXL-NL SERIES - ZINC PLATED STEEL EXTRA LONG ADAPTER

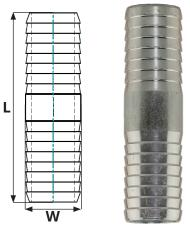
■ MPT x Poly Insert Barb

DIMENSIONS								
Part No.	Size	No. of	W		L		Weight	
	(MPTxPoly)	Barbs	in	mm	in	mm	grams	
MASXL-100NL	1"x1"	13	1.35	34.3	5.20	132.1	240.9	
MASXL-125NL	1-1/4"x1-1/4"	14	1.69	42.9	5.20	132.1	353.8	

CS-NL SERIES - ZINC PLATED STEEL COUPLING

■ Poly Insert Barb x Poly Insert Barb

DIMENSIONS									
Part No.	Size (PolyxPoly)	No. of Barbs	W		L		Weight		
			in	mm	in	mm	grams		
CS-050NL	1/2"x1/2"	6	0.65	16.5	3.50	88.9	62.1		
CS-075NL	3/4"x3/4"	6	0.85	21.6	3.50	88.9	83.5		
CS-100NL	1"x1"	7	1.08	27.4	3.75	95.3	146.5		
CS-125NL	1-1/4"x1-1/4"	7	1.41	35.8	4.00	101.6	226.3		
CS-150NL	1-1/2"x1-1/2"	9	1.65	41.9	4.75	120.7	334.3		
CS-200NL	2"x2"	9	2.11	53.6	4.75	120.7	419.1		
CS-250NL	2-1/2"x2-1/2"	11	2.50	63.5	7.00	177.8	1030.1		
CS-300NL	3"x3"	11	3.11	79.9	7.00	177.8	1309.1		
CS-400NL	4"x4"	15	4.07	103.4	9.00	228.6	2593.2		



For more information on installation, adjustment, repair & operation, visit Boshart Knowledge Base at

SUPPORT.BOSHART.COM





25 Whaley Avenue, PO Box 310, Milverton, ON CANADA NOK 1M0 Tel: 800-561-3164

boshart.com ♦ blog.boshart.com